# **Create or Modify Commodity Type**

## **Objective**

Create or modify Commodity Type that will be part of a Commodity Category, and define its name, unit of measurement, description. Provide additional characteristics to this commodity type that could facilitate the commodity data entry: envelope (allowing attachment of other commodities), formula type (for quick data entry - see "create or modify a Formula") and single commodity (for selection of single quantity).

This task is to be executed by the System Administrator.

#### **Procedure**

Follow these steps to create a Commodity Type:

From the main menu go to the Edit System Settings (only a user with system administrator rights can access here and execute the tasks listed below)



Welcome Jordan Hoff

Home Log Out





### What would you like to do?





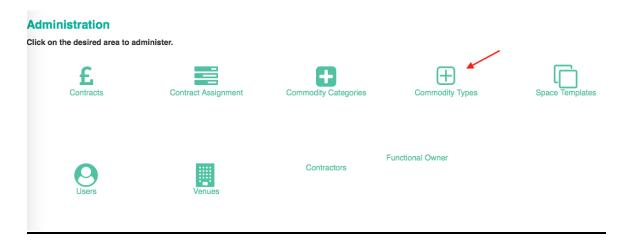




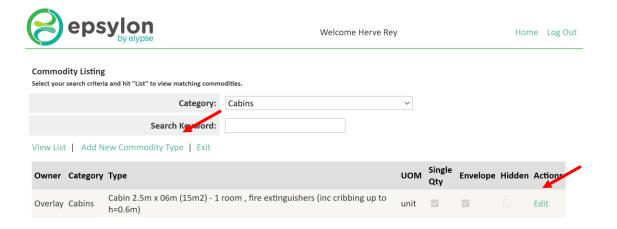





## Go to Commodity Types



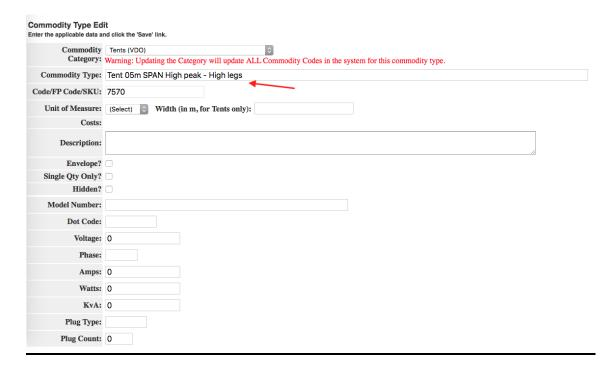
➤ Click on Add New Commodity Type or Edit



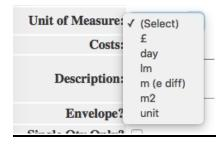
Choose the appropriate Commodity Category from the dropdown menu



## Type the Commodity Type

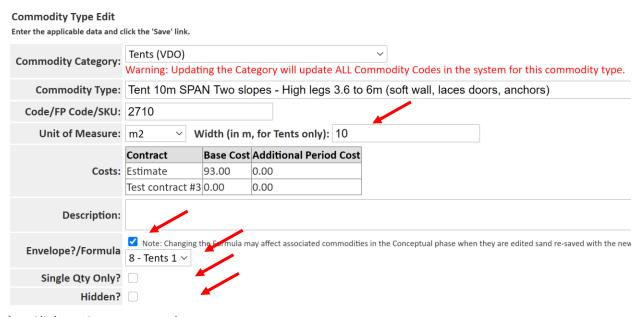


Choose the appropriate Unit of Measure from the dropdown menu



- > Type the Width (in m, for Tents only)
- Click on Envelope if commodity accessories will need to be attached (Envelopes are main parent commodities such as tents, cabins, ...).
- Assign a formula type from the dropdown menu if applicable (See "Create or modify a Formula")
- Click on Single Qty Only if this Commodity Type should not be chosen more than once at any time
- > Click on Hidden if you prefer this Commodity Type not (yet) to be visible by others

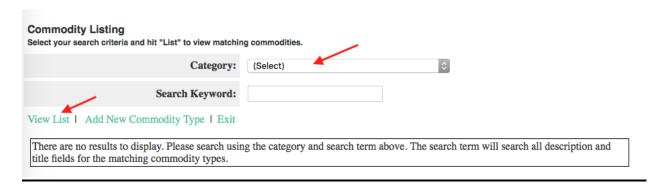




Click on Save to save the type



- Click on Exit to go back to the main menu
- You can always check to see which Commodity Types are captured under a specific Commodity Category and make modifications to the Commodity Type if required. In order to see the Commodity Type list, select the Category and click on View List



> Click on Edit to go into the details of the chosen Commodity Type to modify as required

Commodity List Select your search of	ting riteria and hit "List" to view matchi	ng commodities.					
Category: Tents		Tents	\$				
	Search Keyword:						
View List I Add	New Commodity Type   Exit						
Owner Categor	у Туре		UOM	Single Qty	Envelope	Hidden	Actions
Overlay Tents	Decking around tent (0 < height < =1 m)		m2				Edit
Overlay Tents	Decking around tent (1 < height < =2m)		m2				Edit
Overlay Tents	Decking around tent (2 < height ≤3m)		m2				Edit
Overlay Tents	Decking around tent (3< height <=4m)		m2				Edit
Overlay Tents	Decking option - Handrails / guardrails		lm				Edit
		Door - External double (w=2m) / glass lockable with panic hardware					
Overlay Tents	Door - External double (w=2	2m) / glass lockable with panic hardware	unit				Edit